

Dixie Grove Residences

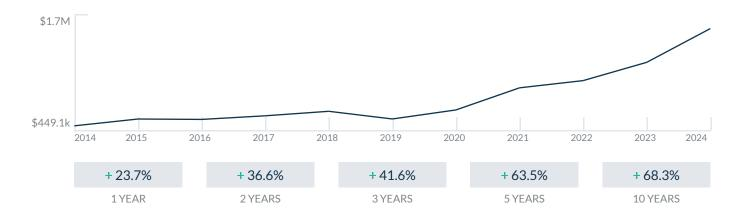
2630 SW 28th St Miami, FL 33133

Every month we compile this comprehensive market report focus on Dixie Grove Residences in this convenient and easy to read format. Our datas comes from more than six different sources including MLS Associations, County Offices and Financial Institutions. Get this report for free every month on our website <u>dixiegrovecondosforsale.com</u>.

Property Stats

POSTAL CODE 33133

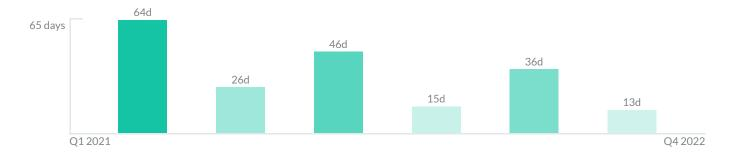
The property stats graph represents the median price evolution since ten years in your postal code area.



Similar Properties

DAYS ON THE MARKET

Everyday 3 months we monitor how many days it takes for similar properties to be sold. This is also a good indicator to know when to buy or sale!

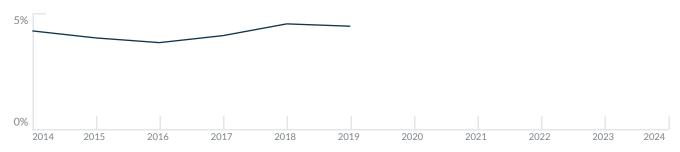


Mortage Rates

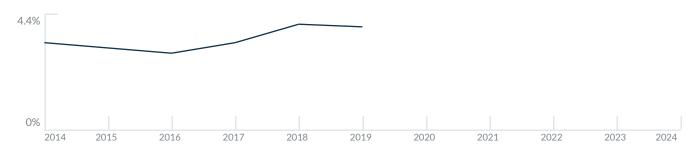
PER YEAR

Understanding mortgage economics is important when you want to buy with a loan. Below is the historical yearly average mortgage rates in the Unites States retrieved from Freddie Mac©

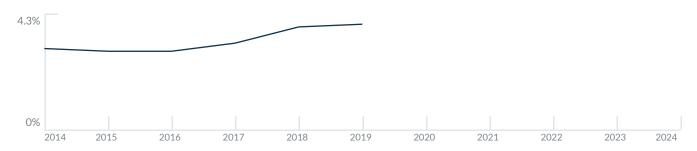
30 YEARS FIXED 4.4%



15 YEARS FIXED 3.9%



5/1-YEAR ADJUSTABLE 3.9%



Schools

CLOSEST

Having good schools nearby is important if you have kids or plan to rent or sell your home. Ratings are retrieved from the leading independent and nonprofit GreatSchools©

ELEMENTARY SCHOOL MIDDLE SCHOOL HIGH SCHOOL
Alpha Charter Of Excellence George Washington Carver Middle School 1/10

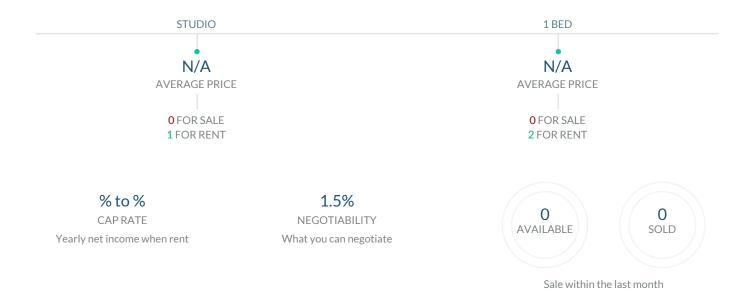
10/10

HIGH SCHOOL
Academy Of Arts & Minds
4/10

Insights

IN DIXIE GROVE RESIDENCES

Below the average listing prices of available unit per property type.



Activity

SOLD OR RENTED

Below the latest transactions reported by the local MLS Association for Dixie Grove Residences

\$2,150	₽ ₁ ₽ 1	\$2,150	₱ ₁	\$2,200	° 1
UNIT 52	RENTED FEB 2024	UNIT 38	RENTED JAN 2024	UNIT 53	RENTED JAN 2024

\$1,800	₽ 1 □ 0	\$1,850	₱ ₁	\$1,700	₽ ₁ ₽ 0
UNIT 25	RENTED NOV 2023	UNIT 25	RENTED SEP 2023	UNIT 26	RENTED AUG 2023

Sold

LAST 20 PROPERTIES SOLD IN DIXIE GROVE RESIDENCES

Unit	Price	Beds/Baths	\$/Sqft	Sqft	Buying Date	Days on Market
11	\$330,000	1/1	\$536.6	615	Nov 2022	13
44	\$239,000	0/1	\$495.9	482	Aug 2022	36
34	\$235,000	1/1	\$341.1	689	Feb 2022	15
51	\$225,000	1/1	\$365.9	615	Sep 2021	17
35	\$259,000	1/1	\$322.5	803	Aug 2021	64
60	\$249,000	1/1	\$414.3	601	Aug 2021	57
23	\$165,000	0/1	\$342.3	482	Jun 2021	49
53	\$225,000	1/1	\$325.6	691	Apr 2021	4
31	\$199,950	1/1	\$325.1	615	Apr 2021	26
60	\$200,000	1/1	\$332.8	601	Mar 2021	64
3	\$155,000	0/1	\$321.6	482	Dec 2020	40
26	\$157,000	0/1	\$325.7	482	Sep 2020	73
56	\$225,000	1/1	\$258.6	870	Jun 2020	164
58	\$219,000	1/1	\$319.2	686	Nov 2019	12
26	\$154,000	0/1	\$319.5	482	May 2019	15
10	\$149,999	0/1	\$373.1	402	Jan 2019	122
24	\$153,999	0/1	\$319.5	482	Jan 2019	15
45	\$155,000	0/1	\$321.6	482	Feb 2018	73
45	\$155,000	0/1	\$321.6	482	Feb 2018	73
25	\$149,999	0/1	\$311.2	482	Dec 2017	165

Rented

LAST 20 PROPERTIES RENTED IN DIXIE GROVE RESIDENCES

Unit	Price	Beds/Baths	\$/Sqft	Sqft	Rented Date	Days on Market
52	\$2,150	1/1	\$3.5	616	Feb 2024	19
38	\$2,150	1/1	\$3.1	686	Jan 2024	34
53	\$2,200	1/1	\$3.2	691	Jan 2024	24
25	\$1,800	0/1	\$3.7	482	Nov 2023	25
25	\$1,850	0/1	\$3.8	482	Sep 2023	57
26	\$1,700	0/1	\$3.5	482	Aug 2023	4
22	\$1,850	0/1	\$3.8	482	Jul 2023	28
14	\$2,250	1/1	\$3.3	689	May 2023	62
13	\$2,300	1/1	\$3.3	691	Apr 2023	80
47	\$2,300	1/1	\$4.0	575	Jan 2023	17
16	\$2,300	1/1	\$2.6	870	Aug 2022	42
18	\$2,200	1/1	\$3.2	686	Jul 2022	5
22	\$1,850	0/1	\$3.8	482	Jul 2022	4
50	\$1,700	0/1	\$4.2	402	Jul 2022	30
33	\$2,200	1/1	\$3.2	691	Mar 2022	8
53	\$1,900	1/1	\$2.7	691	Jan 2022	6
14	\$1,850	1/1	\$2.7	689	Nov 2021	17
52	\$1,575	1/1	\$2.6	616	Sep 2021	N/A
32	\$1,700	1/1	\$2.8	616	Jul 2021	16
26	\$1,300	0/1	\$2.7	482	Jul 2021	16

Currently Listed

ACTIVE LISTINGS 1/1

Unit	Price	Beds/Baths	\$/Sqft	Sqft	Listing Date	Owner
2	\$1,800/mth	0/1	\$3.7	482	Feb 2024	FRANCISCO J
11	\$3,000/mth	1/1	\$4.9	615	Nov 2023	Omaida Rua
15	\$2,200/mth	1/1	\$2.7	803	Feb 2024	JOSE LUIS TO